



NYOTA 115

Electro-mechanical sliding gate operator







Electro-mechanical sliding gate operator

NYOTA 115



NYOTA 115, an electro-mechanical operator, has been designed so that it can suit any structure of sliding gates. Its design, compact and stilysh, allows to enclose in its inside all accident prevention devices in conformity with EN 12445. EN 12453 regulations, i.e.: steady lock braking action in stop position - manual self-controlled emergency release - switch under the housing to cut off operative logic circuit - line switch incorporated in the control box - built in end stop limit switches operated by normally closed mechanical contact.

Besides, a coded lock is supplied on customers' request to have access to emergency release. Thanks to its structure out of a single piece of die cast aluminium, to its parts of special steel and bronze, and to bearings in oil bath, it can stand changes in temperature between -20°C and +80°C.

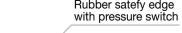
The electric motor is made of special materials and designed on the basis of an advanced technology allowing the construction of a braking device built into the motor itself, so that the drive shaft is coupled to the clutch made of lamellate disks that are adjustable from outside. This device allows us to obtain the pair limit control as prescribed by UNI 8612 regulations. Clutch unit and brake device are patented and constructed by Meccanica Fadini that has achieved, in this way, a first class, long lasting operator.

The patented, manual release complete with safety device is next to the drive shaft and in case of power failure, makes the gear run idle. All operations can be remote controlled through a coded radio and an electronic programmer inserted into a container under the housing. Nyota 115 comes in two models of different horse power: 0,5 HP and 1,0 HP single-phase. It is equipped with various accessories such as an anchor bracket to fix the motor to the ground, 2 end stop plates, a box wrench to adjust clutch and manual release and to unlock the housing.

Nyota 115 is the result of the experience gained by Meccanica Fadini in the design and construction of more and more advanced automatic systems.


A firm whose prestige is a synonym for leading construction perfection in the field of remote controlled gate openers.











Installation of the operator

Details of the operator

Details of the operator



Housing

Adjustment key

Anchor bracket

Limit switch striking plates



Accessories





ELPRO 10 PLUS CEI electronic programmer

PRIT 19 keyswitch





PULIN 3 button switch

MIRI 4 flashing lamp





BIRIO A8 rod aerial

POLO 44 photocells





ASTRO 43/1 R

radio receiver

ASTRO 43/2 TR transmitter



Detail: lock with key



NYOTA 115 Gate operator



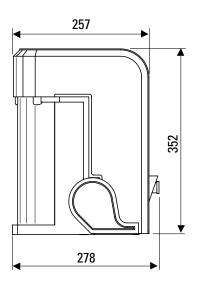
1	Electric Motor				
ı		Single-phase	Three-phase	Single-phase	Three-phase
	Power output	0.37 KW (0.5 HP)	0.37 KW (0.5 HP)	0.73 KW (1 HP)	0.73 KW (1 HP)
	Supply voltage / Frequency	230 V - 50 Hz	230/400 V - 50 Hz	230 V - 50 Hz	230/400 V - 50 Hz
	Absorbed power	600 W	575 W	1 ⁻ 130 W	1'030 W
	Absorbed current	3.2 A	2.1/1.2 A	5.7 A	3.7/2.2 A
	Motor rotation speed	1'380 rpm	1 ⁻ 380 rpm	1'380 rpm	1'380 rpm
	Capacitor	30 μF		40 µF	
	Intermittent service	S5	S5	S5	S5
- 1					

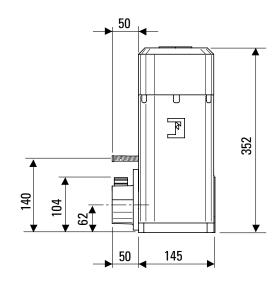


II ILCITTILLOTIL GOLVIOC	00	00	00	- 00				
Operator								
	Single-phase	Three-phase	Single-phase	Three-phase				
Max torque	40 Nm	40 Nm	80 Nm	80 Nm				
Gear ratio	1/32							
Travelling speed	9.6 m/min.							
Working temperature	-20°C +80°C							
Oil type	Agip Rotra THT - W 80 - Kg 0.60							
Max. gate weight	500 Kg	600 Kg	800 Kg	1 ⁻ 200 Kg				
Weight of Nyota 115	18.5 Kg	18 Kg	20 Kg	19.5 Kg				
Protection standard	IP 557							
Duty cycle	25 sec. Open - 30 sec. Dwell - 25 sec. Close							
Time of one complete cycle	80 sec.							
Complete cycles Open - Dwell - Close	No. 45/hour							
Cycles a year, 8 hours a day	No. 131'000							

WARNINGS

- Dispose properly of packaging materials (cardboard, polystyrene, nylon) through specialized companies.
 All the electrical equipment must be properly earthed.







We recommend that installation complies with applicable regulations, the instructions enclosed and EN 12453 and EN 12445 standards in observance of essential EC requisites



Directive 2003/108/EC Disposal of electric and electronic material DO NOT DISPOSE OF AS NORMAL WASTE HARMFUL TO THE ENVIRONMENT



Via Mantova, 177/A - 37053 Cerea (Verona) Italy Tel. +39 0442 330422 r.a. - Fax +39 0442 331054 e-mail: info@fadini.net - www.fadini.net



The manufacturers reserve the right to change the products without any previous notice